Image Fonts Page 1 of 19



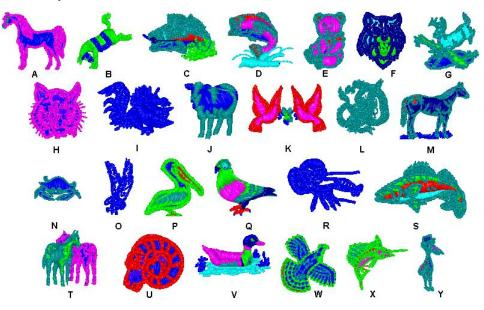
# Image Fonts

Use Image fonts to create unique and elaborate embroidery designs.

View Image fonts sample pictures, available keystrokes, font versions, recommended heights and any special notes for available Image fonts.



# **Animal Symbols**



Available Keystrokes

The following lists the keystrokes available for the Animal Symbols font.

# **Available Keystrokes**

# ABCDEFGHIJKLMNOPQRSTUVWXYZ

To display the following animal symbols, enter the keystroke(s) listed.

# **Special Keystrokes**

A	Arabian horse (jacket back)
В	Ass
С	Bass (cap/shirt)
D	Bass (small use)
E	Teddy bear (min 3")
F	Wildcat
G	Deer
н	Bobcat
I	Fighting cock
J	Cow
K	Doves
L	Dragon (oriental)
М	Horse (jacket back)
N	Crab
0	Eagle
P	Pelican

Image Fonts Page 2 of 19

Q	Pigeon
R	Lobster
s	Walleye
т	Ponies (jacket back)
U	Ram
V	Wood duck
w	Grouse
x	Sailfish
Υ	Stork
Font Version The font version fo	the Animal Symbols font is Version A.
Image Fonts : Animal S	mbols

Balloons

Image Fonts: Balloons

< > < >



Available Keystrokes

The following lists the keystrokes available for the Balloons font.

**Available Keystrokes** 

ABCDEF GHIJKLMN OP QR STUVW X Y Z abcdefghijk I m n op qr stuv w x y z 0123456789!"\$+. ¿ÀÁÂÃÄÇĖÉĖĖİİİĨŇÒÓÔÕÖÙÚÛÜß àáãããçèéêëiíſĨñòóôõõùúûű

Font Version

The font version for the Balloons font is Version B.



The suggested pull-compensation value is: Absolute=0.2mm. This setting is strongly recommended if embroidering on Pique, Knit, Sweaters or if making text in small sizes. The suggested minimum stitch length value is 0.2mm or you can select "Ignore Minimum Stitch Length".

The suggested Short Stitch Style and Satin Auto Density setting is None.

Recommended Heights

The following lists the recommended minimum and maximum heights for the Balloons font.

 Recommended Height
 Value

 Minimum
 0.98 inch/25 mm

 Maximum
 1.97 inches/50 mm

Image Fonts : Balloons

| Solution | Solution | Solution | Solution | Solution | Solution | Solution | Solution | Solution | Solution | Solution | Solution | Solution | Solution | Solution | Solution | Solution | Solution | Solution | Solution | Solution | Solution | Solution | Solution | Solution | Solution | Solution | Solution | Solution | Solution | Solution | Solution | Solution | Solution | Solution | Solution | Solution | Solution | Solution | Solution | Solution | Solution | Solution | Solution | Solution | Solution | Solution | Solution | Solution | Solution | Solution | Solution | Solution | Solution | Solution | Solution | Solution | Solution | Solution | Solution | Solution | Solution | Solution | Solution | Solution | Solution | Solution | Solution | Solution | Solution | Solution | Solution | Solution | Solution | Solution | Solution | Solution | Solution | Solution | Solution | Solution | Solution | Solution | Solution | Solution | Solution | Solution | Solution | Solution | Solution | Solution | Solution | Solution | Solution | Solution | Solution | Solution | Solution | Solution | Solution | Solution | Solution | Solution | Solution | Solution | Solution | Solution | Solution | Solution | Solution | Solution | Solution | Solution | Solution | Solution | Solution | Solution | Solution | Solution | Solution | Solution | Solution | Solution | Solution | Solution | Solution | Solution | Solution | Solution | Solution | Solution | Solution | Solution | Solution | Solution | Solution | Solution | Solution | Solution | Solution | Solution | Solution | Solution | Solution | Solution | Solution | Solution | Solution | Solution | Solution | Solution | Solution | Solution | Solution | Solution | Solution | Solution | Solution | Solution | Solution | Solution | Solution | Solution | Solution | Solution | Solution | Solution | Solution | Solution | Solution | Solution | Solution | Solution | Solution | Solution | Solution | Solution | Solution | Solution | Solution | Solution | Solution | Solution | Soluti

Borders

Image Fonts Page 3 of 19

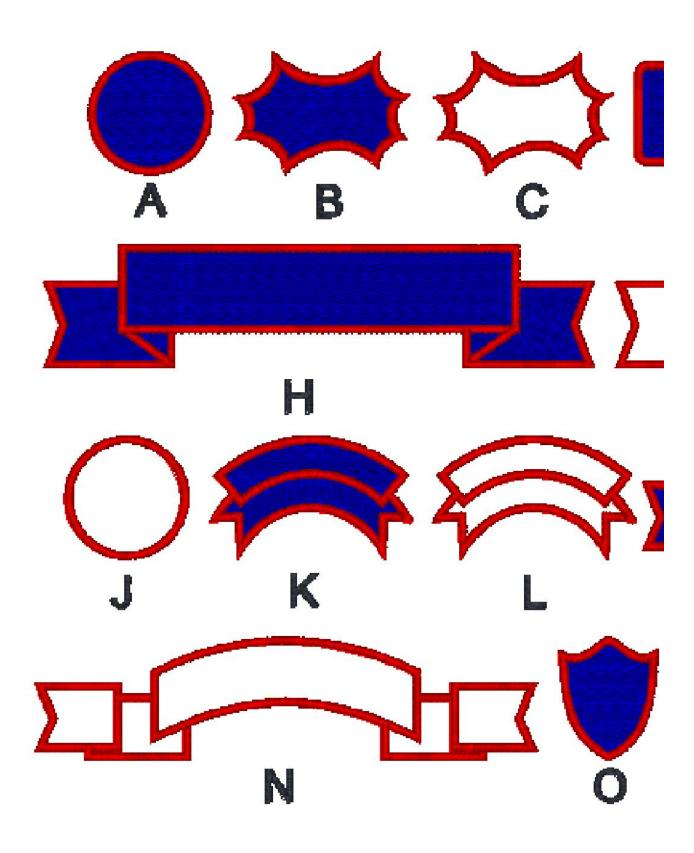
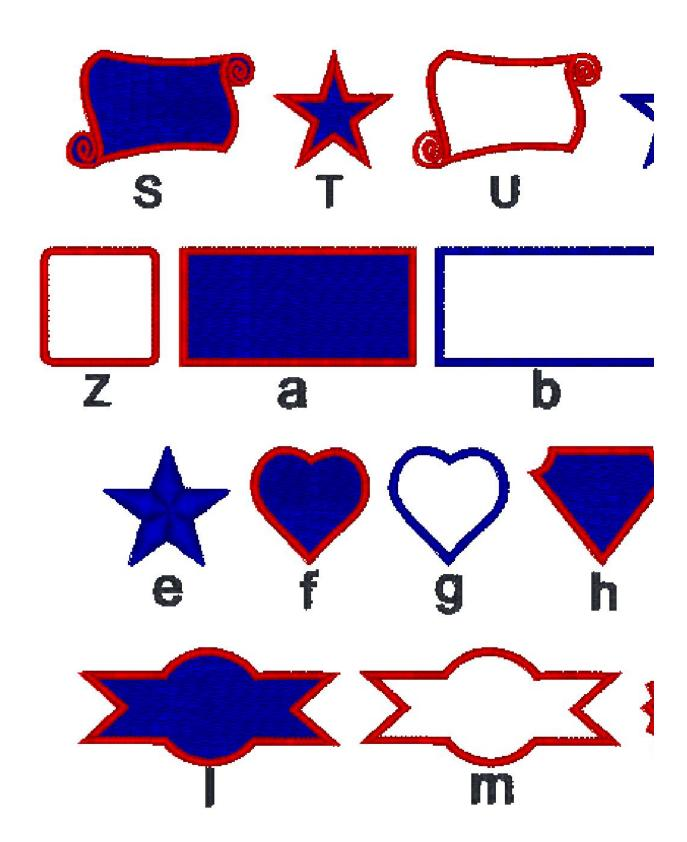


Image Fonts Page 4 of 19



Available Keystrokes

The following lists the keystrokes available for the Borders font.

**Available Keystrokes** 

ABCDEFGHIJKLMNOPQRSTUVWXYZ

a b c d e f g e f g h i j k l m n o p q

Image Fonts Page 5 of 19

#### Font Version

The font version for the Borders font is Version C



Borders font shapes are Fills with Satin borders

#### Recommended Heights

The following lists the recommended minimum and maximum heights for the Borders font.

#### **Recommended Height**

Value

Minimum Maximum 1.0 inches/25.4 mm 6.0 inches/152.4 mm

Image Fonts : Borders



Image Fonts : Chariot

# Chariot



#### Available Keystrokes

The following lists the keystrokes available for the Chariot font.

#### **Available Keystrokes**

ABCDEF GHIJKLMN OP QR STUVW X Y Z Abc def ghljklmn op qr stuvw x y z 0123456789"'-=() ¿ÀÁÂÃĞÇÈÉÊËÌÍÎĨÑÔÓÔÕÖÙÚÛÜß àáããã çèéêëìíĨĩñôóôõõù ú û ű

# Font Version

The font version for the Chariot font is Version C.



The suggested pull-compensation value is: Absolute=0.2mm. This setting is strongly recommended if embroidering on Pique, Knit, Sweaters or if making text in small sizes. The suggested minimum stitch length value is 0.2mm or you can select "Ignore Minimum Stitch Length".

The suggested Short Stitch Style and Satin Auto Density setting is None.

### Recommended Heights

The following lists the recommended minimum and maximum heights for the Chariot font.

**Recommended Height** 

Value

Minimum

0.39 inch/10 mm

Maximum 1.18 inches/30 mm

Image Fonts : Chariot



Image Fonts : Creeper

# Creeper

Image Fonts Page 6 of 19



#### Available Keystrokes

The following lists the keystrokes available for the Creeper font.

# **Available Keystrokes**

# A B C D E F G H I J K L M N O P Q R S T U V W X Y Z a b c d e f g h i j k l m n o p q r s t u v w x y z 0 1 2 3 4 5 6 7 8 9

! " & ' , . ?

#### Font Version

The font version for the Creeper font is Version A.

#### Recommended Heights

The following lists the recommended minimum and maximum heights for the Creeper font.

**Recommended Height** 

Value

Minimum

1.2 inch/30 mm

Maximum

2.4 inches/60 mm

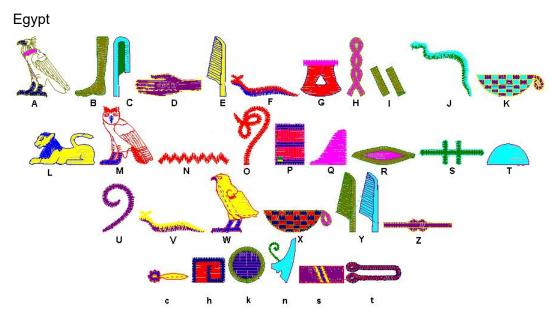


At minimum height, use Absolute pull-compensation of 0.2mm.

Image Fonts : Creeper

< > < >

Image Fonts : Egypt



Available Keystrokes

The following lists the keystrokes available for the Egypt font.

**Available Keystrokes** 

Image Fonts Page 7 of 19

# ABCDEFGHIJKLMNOPQRSTUVWXYZ

#### chknst

Font Version

The font version for the Egypt font is Version A.

#### Recommended Heights

The following lists the recommended minimum and maximum heights for the Egypt font.

**Recommended Height** 

Value

Minimum 1.02 inches/26 mm

Maximum

1.46 inches/37 mm

Image Fonts : Egypt



Image Fonts : Flashcards

# Flashcards



#### Available Keystrokes

The following lists the keystrokes available for the Flashcards font.

# **Available Keystrokes**

# ABCDEFGHIJKLMNOPQRSTUVWXYZ abcdefghijklmnopqrstuvwxyz 0123456789

',.?!

This font creates two sets of uppercase characters and numerals slanted in different orientations; the uppercase keystrokes generate uppercase characters slanted downwards, and lowercase keystrokes generate uppercase characters slanted upwards.

Keystrokes 0-9 generate numerals slanted upwards. To get the numerals slanted downwards, press Shift + the number, e.g. type ! for a 1 slanting downwards, @ for a 2 slanting downwards, etc. The following table lists the other special keystrokes in the Flashcards font.

# Special Keystrokes

Apostrophe ( ' ) slanted downwards

Questions mark ( ? ) slanted upwards

Period ( . ) slanted downwards

Comma ( , ) slanted downwards

Exclamation point (! ) slanted upwards

Blank character

# Font Version

The font version for the Flashcards font is Version A.

# Recommended Heights

The following lists the recommended minimum and maximum heights for the Flashcards font.

 Recommended Height
 Value

 Minimum
 0.39 inch/10 mm

 Maximum
 1.18 inches/30 mm

Image Fonts : Flashcards



Image Fonts : Floral

# Floral

Image Fonts Page 8 of 19



#### Available Keystrokes

The following lists the keystrokes available for the Floral font.

**Available Keystrokes** 

# ABCDEFGHIJKLMNOPQRSTUVWXYZ

#### Font Version

The font version for the Floral font is Version A.



Use 110% pull-compensation at minimum height.

#### Recommended Heights

The following lists the recommended minimum and maximum heights for the Floral font.

**Recommended Height** 

Value

Minimum Maximum 1 inches/25 mm

4.02 inches/102 mm

Image Fonts : Floral



Image Fonts : Floral 2

# Floral 2



# Available Keystrokes

The following lists the keystrokes available for the Floral 2 font.

### **Available Keystrokes**

# ABCDEFGHIJKLMNOPQRSTUVWXYZ

# Font Version

The font version for the Floral 2 font is Version C.



Use 125% pull-compensation at minimum height.

#### Recommended Heights

The following lists the recommended minimum and maximum heights for the Floral 2 font.

**Recommended Height** 

Value

Minimum

0.6 inches/15 mm

Maximum 1.57 inches/40 mm

Image Fonts : Floral 2

Image Fonts : Footsteps

# Footsteps

Image Fonts Page 9 of 19



# Available Keystrokes

The following lists the keystrokes available for the Footsteps font.

#### **Available Keystrokes**

# A B C D E F G H I J K L M N O P Q R S T U V W X Y Z 0 1 2 3 4 5 6 7 8 9

1:;?

Font Version

The font version for the Footsteps font is Version A.

Recommended Heights

The following lists the recommended minimum and maximum heights for the Footsteps font.

**Recommended Height** 

Value

Minimum Maximum 0.6 inch/15 mm 1.0 inches/25 mm



Use an Absolute pull-compensation setting of 0.2 mm. Use Automatic Lock stitches at trims.

Image Fonts : Footsteps



Image Fonts : Hearts

# Hearts



# Available Keystrokes

The following lists the keystrokes available for the Hearts font.

**Available Keystrokes** 

# A B C D E F G H I J K L M N O P Q R S T U V W X Y Z 0 1 2 3 4 5 6 7 8 9

! " # \$ & '(), . ? @



To close the last heart in the string of text, type an underscore (\_) character.

Font Version

The font version for the Hearts font is Version A.

Recommended Heights

The following lists the recommended minimum and maximum heights for the Hearts font.

**Recommended Height** 

Value

Minimum Maximum 0.8 inch/20 mm

3.2 inches/80 mm

Image Fonts Page 10 of 19




At minimum height, use Absolute pull-compensation of 0.18 mm.

Image Fonts : Hearts



Image Fonts : Holidays





Available Keystrokes

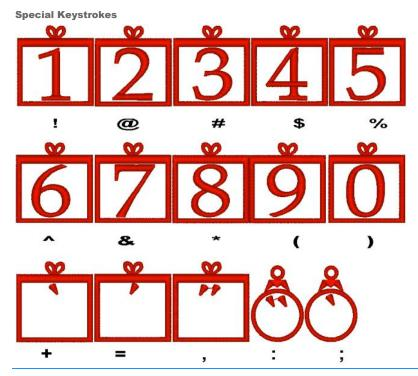
The following lists the keystrokes available for the Holidays font.

**Available Keystrokes** 

ABCDEF GHIJKL MN OP QR STUV W X Y Z abc de fghijk l mn op qr s tu v w x y z Á É Í Ó Ú Ñ á é í ó ú ñ

To display the following font characters, enter the keystroke(s) listed.

**Image Fonts** Page 11 of 19



# Font Version

The font version for the Holidays font is Version B.



The suggested pull-compensation value is: Absolute=0.2mm.

The suggested minimum stitch length value is 0.2mm or you can select "Ignore Minimum Stitch Length".

The suggested Short Stitch Style and Satin Auto Density setting is None.

# Recommended Heights

The following lists the recommended minimum and maximum heights for the Holidays font.

# **Recommended Height**

Minimum

Maximum

Value

0.79 inches/20 mm

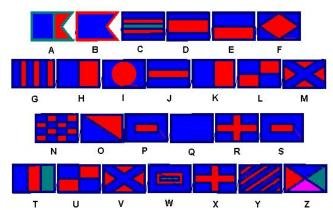
2.17 inches/55 mm

Image Fonts : Holidays



Image Fonts : Nautical Symbols

# **Nautical Symbols**



Available Keystrokes

The following lists the keystrokes available for the Nautical font.

Image Fonts Page 12 of 19

#### **Available Keystrokes**

See the image above for a guide to the Nautical symbols that correspond to the available keystrokes.

#### ABCDEFGHIJKLMNOPQRSTUVWXYZ

#### Font Version

The font version for the Nautical font is Version A.

# Recommended Heights

The following lists the recommended minimum and maximum heights for the Nautical font.

 Recommended Height
 Value

 Minimum
 0.79 inches/20 mm

 Maximum
 3.2 inches/80 mm



Important Note: To avoid very long satin stitches in the large fill areas in the Nautical font, we suggest that change the fill properties of your lettering to another kind of fill, such as Satin Pattern 1.


To change the fill pattern for the segment, first select it, and then click the down arrow on the ribbon to open the Segment Settings dialog. Select the Satin tab on this dialog, and select "Satin Pattern 1" from the Pattern drop-down list.

Image Fonts: Nautical Symbols



Image Fonts: Occupation Symbols

# Occupation Symbols



#### Available Keystrokes

The following lists the keystrokes available for the Occupation Symbols font:

# **Available Keystrokes**

# ABCDEFGHIJKLMNOPQRSTUVWXYZ

To display the following occupation symbols, enter the keystroke(s) listed.

# **Special Keystrokes**

4	Beaker
3	Cement truck
	Lawn man
)	Semi-truck (jacket back)
	Scales of justice
:	Welder
3	Key
1	Lifeguard

**Image Fonts** Page 13 of 19

	Police star
1	
J	EMT (small use 1.25" or smaller)
K	Steam cleaner
L	Medical cross and insignia
М	Nuclear power
N	Paint brush
0	Trencher
P	Wrecker
Q	Police security badge
R	Medical staff
S	Semi with forklift (jacket back)
Т	Hammer
U	Dragline
V	House
W	Orchid (florist)
X	Floor cleaning machine
Υ	Fire hook and ladder
Z	Fire logo (jacket back)


#### Font Version

The font version for the Occupation Symbols font is Version B.

Image Fonts : Occupation Symbols < > < >

Image Fonts : Paws

# Paws



# Available Keystrokes

The following lists the keystrokes available for the Paws font.

# **Available Keystrokes**

A B C D E F G H I J K L M N O P Q R S T U V W X Y Z a b c d e f g h i j k l m n o p q r s t u v w x y z 0123456789 !#\$&'(),.?@



Uppercase keystrokes generate uppercase characters with paws pointing upwards. Lowercase keystrokes generate uppercase characters with paws pointing downwards.

#### Font Version

The font version for the Paws font is Version A.

#### Recommended Heights

The following lists the recommended minimum and maximum heights for the Paws font.

**Recommended Height** Value Minimum 0.6 inch/15 mm Maximum 1.6inches/40 mm



At minimum height, use Absolute pull-compensation of 0.2mm.

Image Fonts : Paws



Image Fonts : Pearls

Image Fonts Page 14 of 19

#### **Pearls**



#### Available Keystrokes

The following lists the keystrokes available for the Pearls font.

#### **Available Keystrokes**

ABCDEFGHIJKLMNOPQRSTUVWXYZ 0123456789!"%()+,-./::=? ¿AAĀĀĀĢĒĒĒĒIIĪĪNOOŌÖÖŪŪŪŪß

#### Font Version

The font version for the Pearls font is Version B.



The suggested pull-compensation value is: Absolute=0.2mm. This setting is strongly recommended if embroidering on Pique, Knit, Sweaters or if making text in small sizes. The suggested minimum stitch length value is 0.2mm or you can select "Ignore Minimum Stitch Length".

# Recommended Heights

The following lists the recommended minimum and maximum heights for the Pearls font

The suggested Short Stitch Style and Satin Auto Density setting is None

**Recommended Height** 

Value

Minimum Maximum 0.79 inch/20 mm

1.38 inches/35 mm

Image Fonts: Pearls



Image Fonts : Shining Star

# Shining Star



#### Available Keystrokes

The following lists the keystrokes available for the Shining Star font.

#### **Available Keystrokes**

ABCDEF GHIJKLMNOP QRSTUVW XY Z abcdefghijklmnop qrstuvw xy z 0123456789 !"',.:;?¿ AAÄÄÄÇĒĒĒĪIĪĪŇŌŌŌÖŪŪŪŪß

# á é í ñ ó ú | Font Version

The font version for the Shining Star font is Version B.



The suggested pull-compensation value is: Absolute=0.2mm. This setting is strongly recommended if embroidering on Pique, Knit, Sweaters or if making text in small sizes. The suggested minimum stitch length value is 0.2mm or you can select "Ignore Minimum Stitch Length".

The suggested Short Stitch Style and Satin Auto Density setting is None.

#### Recommended Heights

The following are the recommended minimum and maximum heights for the Shining Star font.

Recommended Height

Value

Maximum

0.79 inches/20 mm

file:///C:/Users/Embroidery/AppData/Local/Temp/~hhE572.htm

Image Fonts Page 15 of 19

Image Fonts: Shining Star



Image Fonts: Shooting Star

# **Shooting Star**

# SHOOTING STAR

#### Available Keystrokes

The following lists the keystrokes available for the Shooting Star font.

#### **Available Keystrokes**

ABCDEF GHIJKLMN OP QR STUV W X Y Z 0123456789 !¿AAĀĀĀÇĒĒĒIIĪĪNOOŌŌŌŪŪŪŪß

#### Font Version

The font version for the Shooting Star font is Version B.



The suggested pull-compensation value is: Absolute=0.2mm. This setting is strongly recommended if embroidering on Pique, Knit, Sweaters or if making text in small sizes. The suggested minimum stitch length value is 0.2mm or you can select "Ignore Minimum Stitch Length".

The suggested Short Stitch Style and Satin Auto Density setting is None.

#### Recommended Heights

The following lists the recommended minimum and maximum heights for the Shooting Star font.

**Recommended Height** 

Minimum Maximum Value

0.79 inch/20 mm

2.17 inches/55 mm

Image Fonts : Shooting Star



Image Fonts : Spooks

# **Spooks**



# Available Keystrokes

The following lists the keystrokes available for the Spooks font.

# **Available Keystrokes**

ABCDEFGHIJKLMNOPQRSTUVWXYZ ¿ÀÁÁÄÄĢĖĖĒĖÍÍĨĨÑÒÓÔŐÖÙÚÚÜß

#### Font Version

The font version for the Spooks font is Version B.

## Recommended Heights

The following lists the recommended minimum and maximum heights for the Spooks font.

# **Recommended Height**

Value

Minimum

0.98 inch/25 mm

Maximum 2.36 inches/60 mm


Image Fonts : Spooks



Image Fonts Page 16 of 19

Image Fonts : Sports Symbols

# Sports Symbols



Available Keystrokes

The following lists the keystrokes available for the Sports Symbols font.

#### **Available Keystrokes**

# ABCDEFGHIJKLMNOPQRSTUVWXYZ

To display the following sports symbols, enter the keystroke(s) listed.

# **Special Keystrokes**

Α	Baseball unfilled for 4 inches and under
В	Baseball unfilled for 4 inches and over
С	Baseball filled
D	Chess piece
E	Crossed bats
F	Crossed golf clubs
G	Basketball, hoop and net
Н	Football filled (for 4 inches and under use 150% pull comp.)
1	Football unfilled (for 4 inches and under use 150% pull comp.)
J	Golfer oops comical
K	Lady golfer
L	Man golfer
M	Golf ball, tee and wreath
N	Jai alai
0	Hockey player
P	Polo
Q	Soccer ball
R	Tennis racquets crossed
S	Boxing gloves
T	Water skier
U	Figure skating
V	Ice skates (small use 150% pull comp.)
w	Race car
X	Checkered flags
Υ	Racing helmet

# Font Version

The font version for the Sports Symbols font is Version B.

Image Fonts : Sports Symbols



Image Fonts Page 17 of 19

Image Fonts : Swirl

# Swirl



#### Available Keystrokes

The following lists the keystrokes available for the Swirl font.

#### **Available Keystrokes**

ABCDEF GHIJKLMN OP QR STUVW XY Z abc de f ghíjk i mn op qr s tuv w xy z 0123456789 !"%',-.:;?@ ¿ÀÁÄÄÄÇĒĒĒĒÌÍĨĨÑ Ò Ó Ô Õ Ö Ù Ú Û Ü ß àáããã çèé ê ë ì í í ĩ ñ ò ó ô ố ö ù ú û ü

#### Font Version

The font version for the Swirl font is Version B.



The suggested pull-compensation value is: Absolute=0.2mm. This setting is strongly recommended if embroidering on Pique, Knit, Sweaters or if making text in small sizes. The suggested minimum stitch length value is 0.2mm or you can select "Ignore Minimum Stitch Length".

The suggested Short Stitch Style and Satin Auto Density setting is None.

#### Recommended Heights

The following lists the recommended minimum and maximum heights for the Swirl font.

**Recommended Height** 

Value

Minimum

0.59 inch/15 mm

Maximum

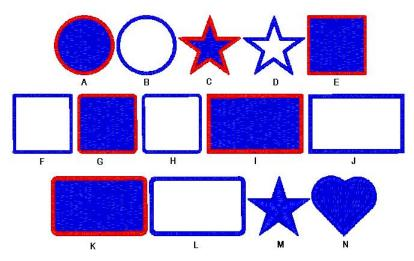
1.38 inches/35 mm

Image Fonts : Swirl



Image Fonts : Symbols

# Symbols



#### Available Keystrokes

The following lists the keystrokes available for the Symbols font.

**Available Keystrokes** 

**ABCDEFGHIJKLMN** 

To display the following symbols, enter the keystroke(s) listed.

Image Fonts Page 18 of 19

# **Special Keystrokes**

A	Filled circle with Satin border
В	Empty circle with Satin border
С	Filled star with Satin border
D	Empty star with Satin border
E	Filled square with Satin border
F	Empty square with Satin border
G	Filled square with round corners with Satin border
н	Empty square with round corners with Satin border
I	Filled rectangle with Satin border
J	Empty rectangle with Satin border
K	Filled rectangle with round corners with Satin border
L	Empty rectangle with round corners with Satin border
M	Satin stitch "military"-type star (good up to 1 inch)
N	Heart

# Font Version

The font version for the Symbols font is Version C.

Image Fonts : Symbols



Image Fonts : Teddy

# Teddy



#### Available Keystrokes

The following lists the keystrokes available for the Teddy font.

**Available Keystrokes** 

# A B C D E F G H I J K L M N O P Q R S T U V W X Y Z 0 1 2 3 4 5 6 7 8 9

Font Version

The font version for the Teddy font is Version A.

Recommended Heights

The following lists the recommended minimum and maximum heights for the Teddy font.

**Recommended Height** 

Value

Minimum

1.2 inch/30 mm

Maximum 3.0 inches/75 mm

Image Fonts : Teddy



Image Fonts: Twinkle

# **Twinkle**



Available Keystrokes

Image Fonts Page 19 of 19

The following lists the keystrokes available for the Twinkle font.

**Available Keystrokes** 

ABCDEFGHIJKLMNOPQRSTUVWXYZ abcdefghijklmnopqrstuvwxyz 0123456789 !"\$%&'\*,-..;?@ ¿AAÄÄÄÄÆÇĒĒĒĪIIĪĐÑOŌŌŌŎŬŪŪ ŬÝÞß àáãããåæçèéēēIIīīðñoóôõoøùúúūýÿþ

Font Version

The font version for the Twinkle font is Version C.

Recommended Heights

The following lists the recommended minimum and maximum heights for the Twinkle font.

**Recommended Height** 

Value 1.97 inch/50 mm

Minimum Maximum

3.54 inches/90 mm

Image Fonts : Twinkle

